Sun City Computer Club

Windows SIG

December 13, 2022 Questions, Comments, Suggestions welcomed at any time

Even Now

- Audio Recording of this session
- Use the link above to access MP4 audio recording
- Audio Recording in Progress
- SIG attendees are required to be members of the chartered club sponsoring that SIG.
 Sun City Community Association By-law
- Sig leader anyone?
- Topic Suggestions plea(se)
- Your suggestions future presentations
- In person meetings

Ever want to be a presenter??



Windows 8.1 end of support Jan 10, 2023

Windows Update

Windows Update



Updates available Last checked: Today, 12:22 PM

Windows Malicious Software Removal Tool x64 - v5.108 (KB890830) Status: Installing - 0%

2022-12 .NET Core 3.1.32 Security Update for x64 Client (KB5021953) Status: Pending install

2022-12 Cumulative Update for .NET Framework 3.5, 4.8 and 4.8.1 for Windows 10 Version 22H2 for x64 (KB5021089) **Status:** Pending install

2022-12 Cumulative Update for Windows 10 Version 22H2 for x64-based Systems (KB5021233) Status: Downloading - 100%

Windows Update Windows 10

Windows Update	
Updates available Last checked: Today, 12:22 PM	Install all
Windows Malicious Software Removal Tool x64 - v5.108 (KB890830)	Completed
2022-12 Cumulative Update for Windows 11 Version 22H2 for x64-based Systems (KB5021255)	Downloading - 100%
2022-12 Cumulative Update for .NET Framework 3.5 and 4.8.1 for Windows 11, version 22H2 for x64 (KB5020880)	Installing - 44%
Security Intelligence Update for Microsoft Defender Antivirus - KB2267602 (Version 1.381.372.0)	Completed
Windows Update Window	s 11

74 Vulnerabilities 7 Critical 1 Previously Disclosed

1 Actively exploited

Windows Update Schedule B

CTRL + Alt + Del Task Manager

Cancel Task Manager Find task Quit

Windows Frozen?

Lock Switch user Sign aut

Change a password

Task Manager

Cancel

Graphics card and/or graphics driver
 Win + Ctrl + Shift + B

Screen goes blank Then should re-appear

Windows Frozen



へ 奈 d× む 12:55 PM 11/26/2022

Not there? Using Wi-Fi? Crowded task bar Use Up arrow

Click on Wi-Fi icon

Wi-Fi signal Strength

Settings > Network & Internet Status Page

← Settings			×
Ø Home	Wi-Fi		
Find a setting] 💶 On		
Network & Internet	Connected, secured		
🗇 Status	Show available networks		
	Hardware properties		
// Wi-Fi	Manage known networks		
Ethernet GHowto-connect.com	Wi-Fi Sense		

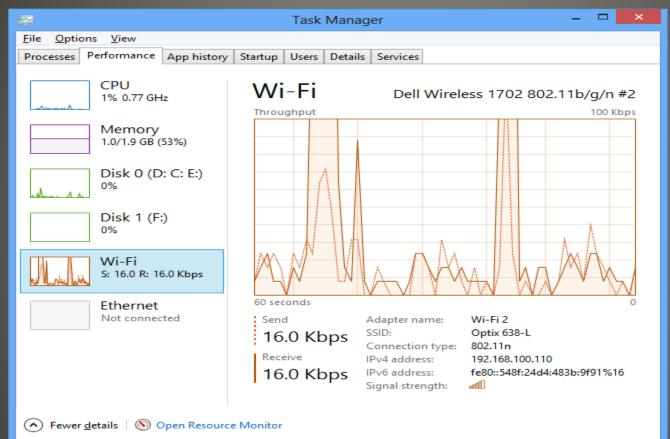
Wi-Fi Signal Strength

Control Panel Click Network and Sharing Center

ഫ്[] Wi-Fi 2 Status	×
General	
Connection	-
IPv4 Connectivity: Internet	
IPv6 Connectivity: No network access	
Media State: Enabled	
SSID: VFTJM	
Duration: 00:50:13	
Speed: 54.0 Mbps	
Signal Quality:	
Details Wireless Properties	
Activity	-
Sent — Received	
Bytes: 56,987,515 710,150,778	
Properties Diagnose	
Close	

WiFi Signal Strength

Task Manager > Performance > Wi-Fi



WiFi Signal Strength

Windows PowerShellPowerShell

C:\WINDOWS\system32>netsh wlan show interfaces

There is 1 interface on the system:

Name	: Wi-Fi
Description	: Qualcomm Atheros AR9565 802.11b g n WiFi Adapter
GUID	: 764s653a-1b04-7s88-a6e2-a5a7vv2s8k12
Physical address	: 4c:bb:58:9c:f5:55
State	: connected
SSID	: BAA7s8G234
Network type	: Infrastructure
Radio type	: 802.11n
Authentication	: WPA2-Personal
Cypher	: CCMP
Connection mode	: Auto Connect
Channel	: 6
Receive rate (Mbps)	: 85
Transmit rate (Mbps)	: 85
Signal	: 100%
Profile	: vyom198
Hosted network status	• Not available

C:\WINDOWS\system32>

WiFi Signal Strength

• KB5020683

Upgrade to Windows 11

On November 30, 2022, an out-of-band update was released to improve the Windows 10, version 2004, 20H2, 21H1, 21H2, and 22H2 out-of-box experience (OOBE). It provides eligible devices with the option to upgrade to Windows 11 as part of the OOBE process. This update will be available only when an OOBE update is installed.

Replaces KB5020683

Windows 10 Out-of-Band update

New Windows 11 features









Network & internet





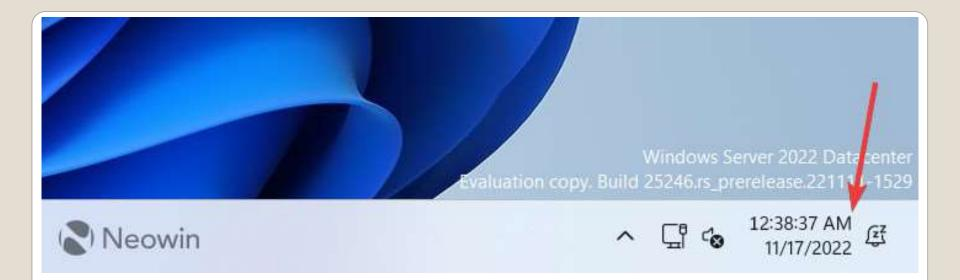


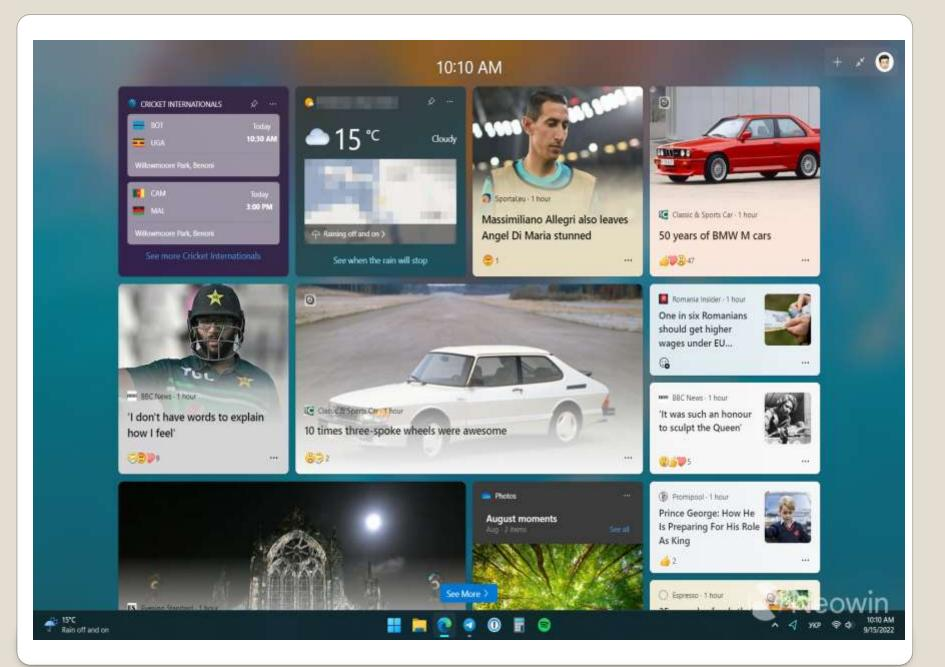
Accounts

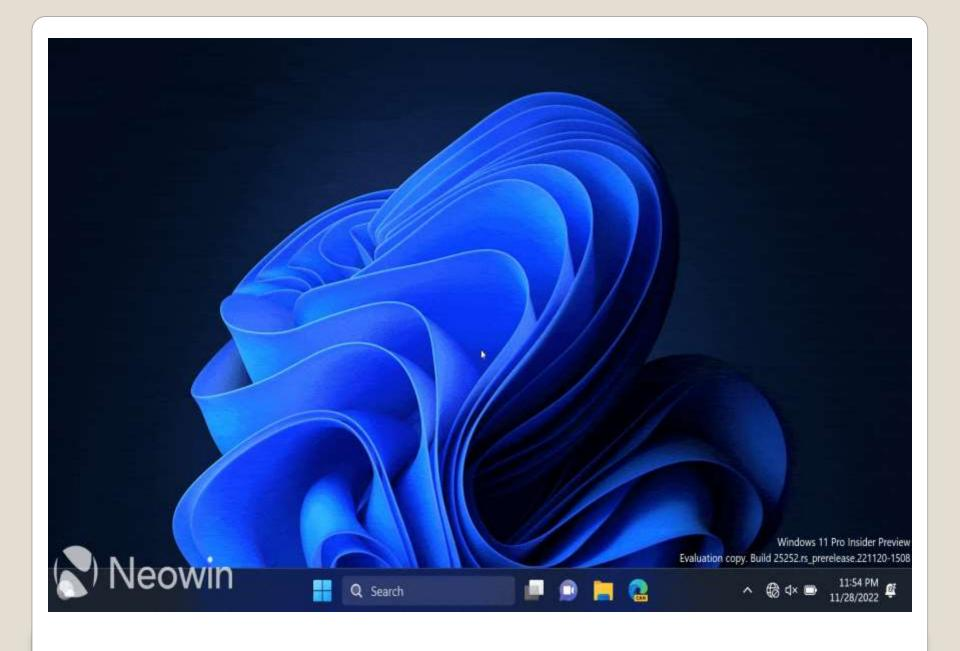


2

Time & language







with the new snipping tool

မှာ Snipping Tool	_	×
+ New 💿 Snip 🗅 Record		
M,		
Press Windows logo key + Shift	+ S to start a spin	
Press windows logo key + shirt	t + 3 to start a ship.	

Windows 11 Screen Recorder

Snipping Tool
Record button
+ New
Select portion of screen
Resize
Start Button Count Down
Stop Button

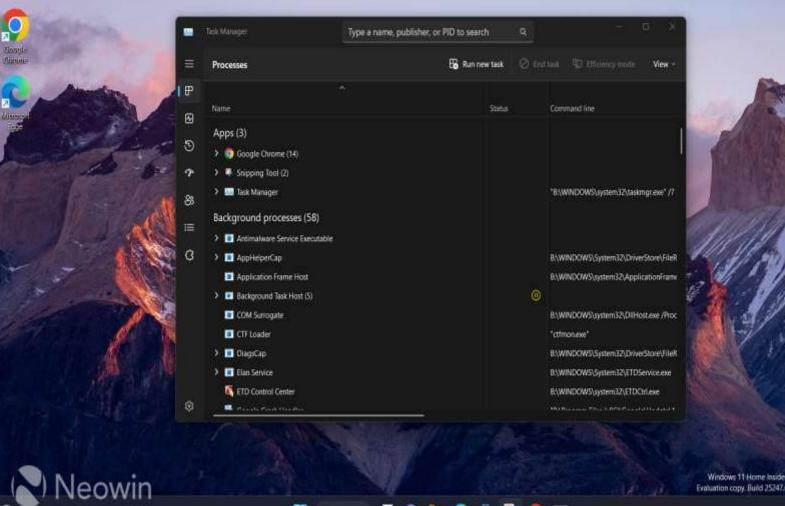


Screen Recorder - Steps



0

Hinnie



Q Search 📄 🍺 🐂 💽 📅 🖳 🧿 🛄

Windows 11 Home Insider Preview Single Language Evaluation copy. Build 25247 rs. prevelease 221114-1311

7:23 AM 12/1/2022

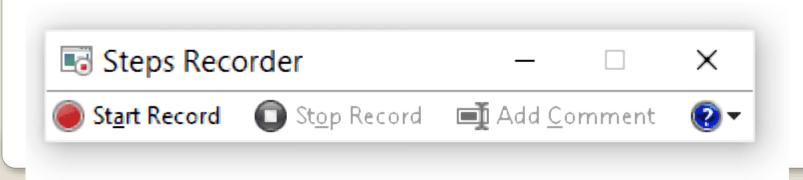
0 SHEER WERE

the steam

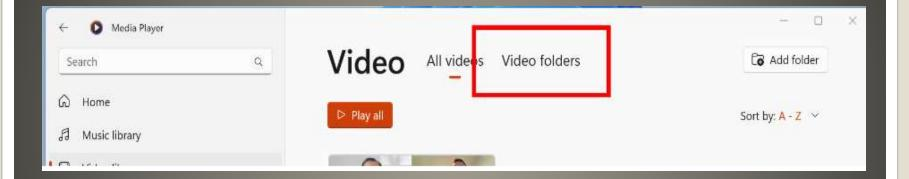
All Windows versions?
Troubleshooting tool
Start > Steps Recorder

Windows step recorder

	Steps Recorder			
	Арр			
Ø	Open			
G	Run as administrator			
0	Open file location			
\mathcal{D}	Pin to Start			
\mathcal{D}	Pin to taskbar			
回	Uninstall			



Browse folders in video librariesCD ripping





Windows 11 22H2 Moment update



Moments

Recommended WEB sites in Start Menu Disable website recommendations Search Highlights

Q Search	- W 🌑		
Q Search			

Pushy EdgePushy Microsoft Profile "suggestions"

Windows 11

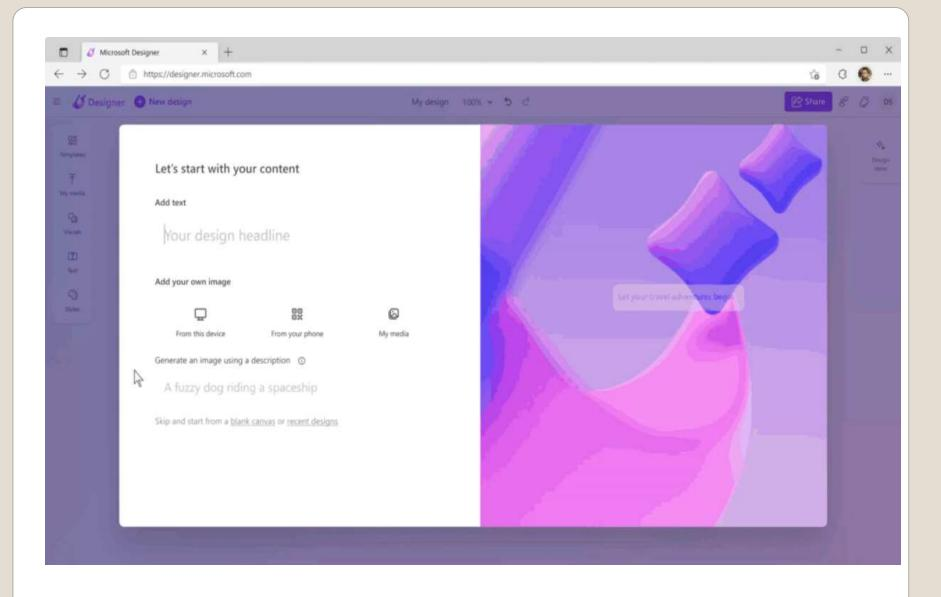
WeChat Super App

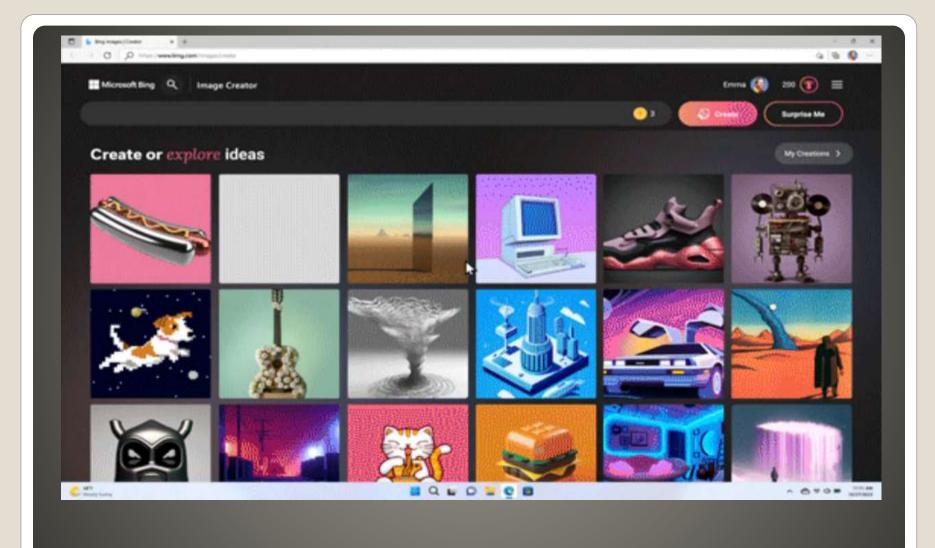
ChatGPT

Microsoft Super App

Describe Image AI creates Microsoft 365, Edge, Bing

Microsoft Designer





Microsoft Image Creator - Edge



Clipchamp

 Customizable Shopping Tool AI analysis Purchasing History Track Deliveries View coupons
 Edge 108 typo protection Password Monitor

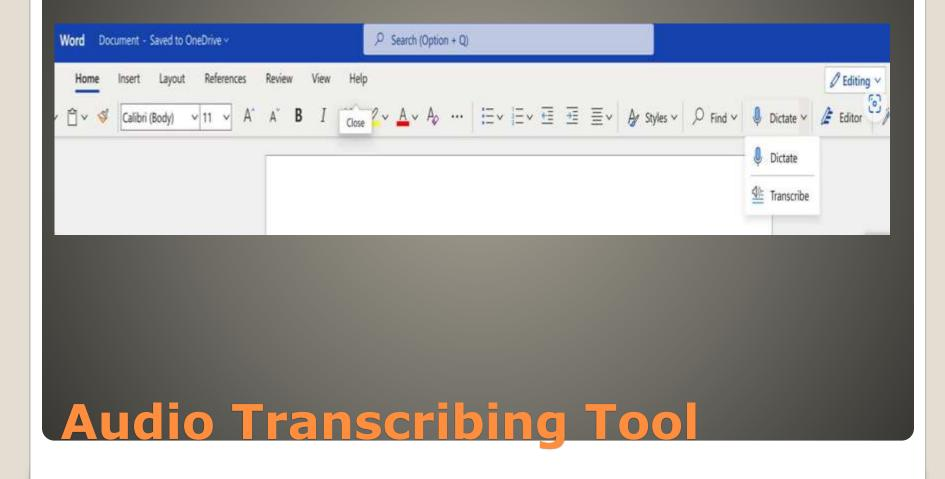
Chromium 110 No Support Windows 7, 8, 8.1



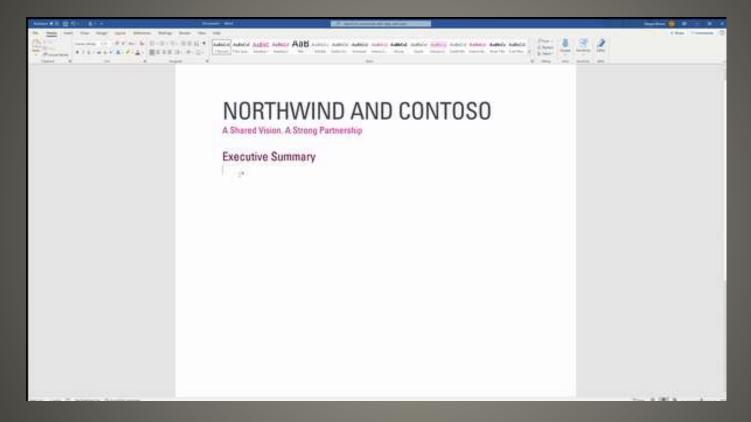
VMWare, second gen Hyper-V, VirtualBox, Parallels Valid until March 5, 2023

Updated Windows 11 VMs

Microsoft Word OnlineOffice.com



Upload audio file



Audio Transcribing Tool

- Enable hidden education themes in Windows 11
- Press Win+R on your keyboard
- Type "regedit" and select OK
- Navigate to "HKEY_LOCAL_MACHINE\SOFTWARE\Microsoft\Policy Manager\current\device"

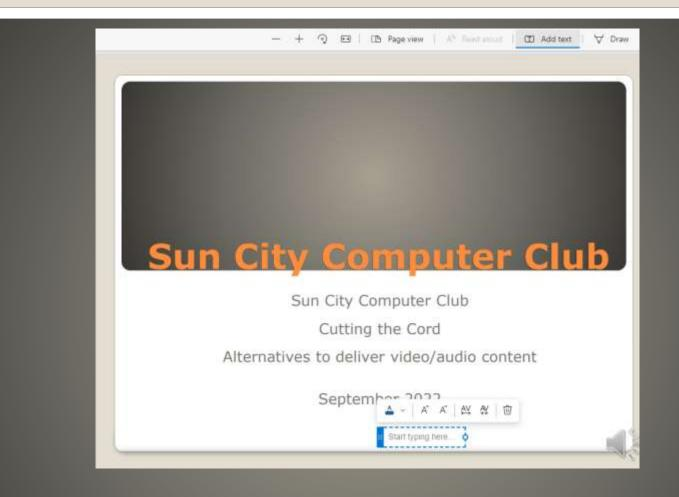
Right-click the "device" folder and select New > Key

- Name the new key "Education"
- Inside the new Education key, right-click and select New > DWORD (32-bit) Value
- Name the DWORD "EnableEduThemes" and set its value to 1.
- Restart your computer.

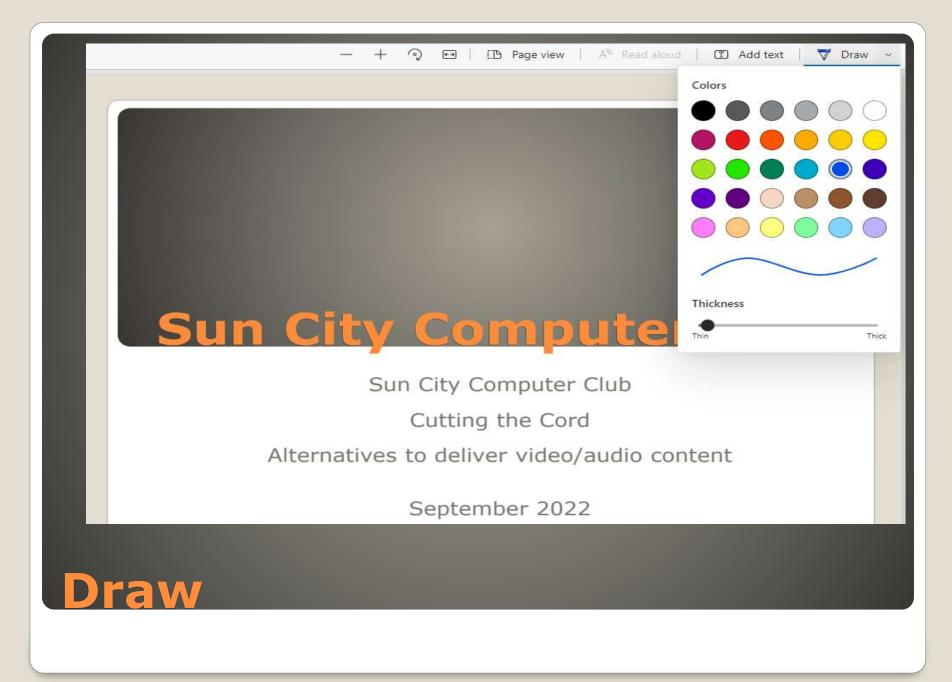
Enable Hidden Themes

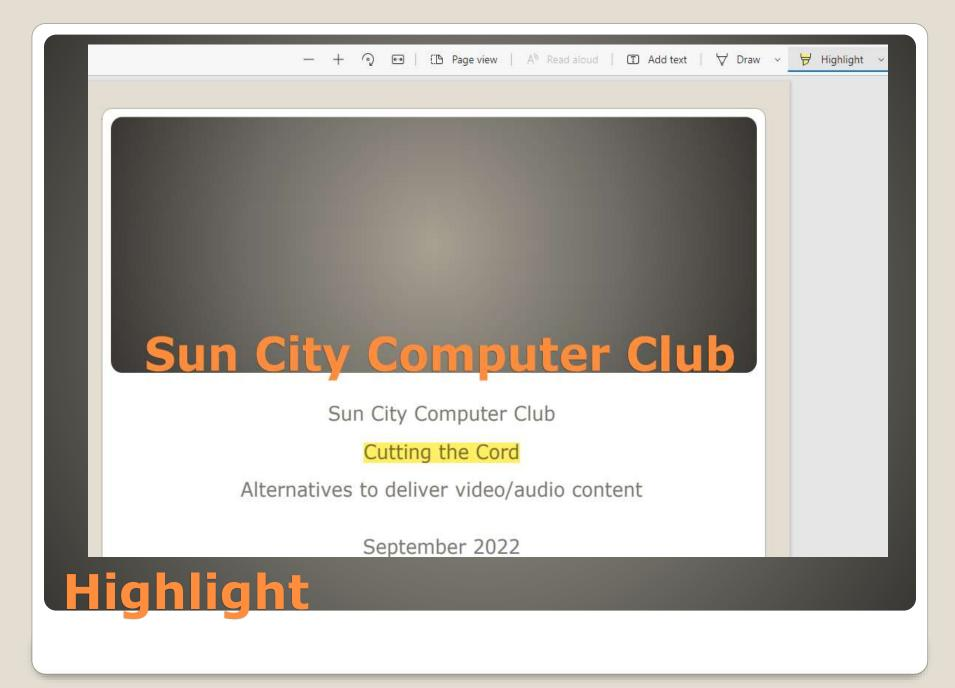
PDF file Open With Edge Minimum features currently Text Editing













Add Comment

App Availability
Unfamiliar Interface
"They copied"
Connectivity
Price
Gaming

6 Reasons Users do not switch to MAC



None of us are as experienced as all of us Awareness, Preparedness, Understanding Participate Topic Suggestions

Questions: scccwindows@gmail.com

