Why Document?

- To help you decide what to do with conflicting information
- To help you keep track of contacts and evaluate them
- To help other researchers find the sources you have found
- To keep you from wondering, later, "why did I say that?"

Documenting

- Everything you add to your legacy database should be documented
- Record sources with enough detail that any other person in the future, including yurself, could find the same information
- Don't think you can save time by going back and citing sources later; we are senior citizens!
- Keep track of addresses, phone numbers, email addresses of sources, but mark them as private; your contact list is priceless!

Documenting

- If something isn't documented, it is only myth
- Stay away from Ancestry trees that are undocumented; they contain myths, or at best hints
- If you do use an Ancestry tree, document it anyway, so you can remember where the information came from
- Look at the original document if you can; transcription errors are common
- Make life easier: Use Legacy shortcuts
 - SourceWriter
 - Clipboard
 - Sharing

Sources

- Sources in Legacy are composed of
 - Source Name
 - Detail (page number, reel number, plot number, etc.) within that Source
 - Author information
 - Repository information
- Source Names refer to the source as a whole, e.g. "History of Coshocton", and are listed in the Master Source List
- Details are cited only as they are applied to specific information, for a specific individual, e.g. "page 12", "plot 402", "reel 39"
- Both Source and Detail can have media attached, such as document photo, page photo, tombstone photo, Aunt Bessie's recorded memoirs

- When you come upon new information, add the source to the Master lacksquareSource List
- Click on the Master Sources icon on My Toolbar, then on "Add" ullet



egacy Home Family Pedigree Descendant Chronology Index

0	Master Source List					_ □	×
			м	ast	er	r Source I	List
Find:						Close	
Source List Name (count = 38)		Tag	V	Excl	•	Cancel	
-blah							
•Brown - Asa Clark Brown Family B	ible					Add	
•CLARK - Clark-Clarke Families of I	Early Connecticut				_	Edit	
.Connecticut, Windham County, We	odstock - 1686-1854 - Vital Records of Woodstock						
 Connecticut, Windham County, W 	oodstock - 1686-1929 - Records of Births, Marriages, a					Options	
•Letter - from Mabel Hilton to Virgini	a Larsen - 9 October 1957					Show List.	
 Massachusetts, Worcester County 	- 1800 - U.S. census						
•Massachusetts, Worcester County	- 1810 - U.S. census					<u>H</u> elp	
Minnesota - Death Certificates							
Minnagata Bantan County 1000	vataran'a concurs						

- Sourcewriter does the work for you, and makes you look professional
- Choose the SourceWriter Template and follow the instructions for the type of documentation you have

• Add a Basic Style source • 1) Select the type of birth record: Go to Step • Add a generic source here • • • • Add a generic source here • • • • Add a generic source here • • • • Add a generic source here • • • • Atifacts • • • Bible • • • Bible • • • Books • • • Census records • • •	What kind of source do yo	ou want	to cite?:		
*Add a Basic Style source 1) Select the type of birth record: Go to Step *Add a generic source here Aitifacts Image: Style source here Image: Style source here Aitifacts Birth register Image: Style source here Image: Style source here Image: Style source here Aitifacts Banking records Image: Style source here Image: Style source he					Search
Add a generic source here Birth register • Artifacts 2) Where was the register created? Banking records Created at city/local level • Birth records 3) Select the medium: • Books Online database •		irce fro			Cata Star
Banking records Bible Created at city/local level • Birth records 3) Select the medium: Books Cemetery records •	Add a generic source here			•	Go to Step 2
Books Cemetery records Online database				•	
Cemetery records Online database			3) Select the medium:		
	Cemetery records	~	Online database	•	
	,				

- Use the actual source title for the Master Source list name so you can find it again
 - / If you have media pertaining to this source

Save your work!

	You selected: Birth records > Birth re	gister > Created at city/local level > Online database		Save
			Click here to select a different source template.	Cancel
Sou	urce Info Text/Comments Repository M	edia Override		Options
	Source List Name (name to display in master so	urce list):		Help
B	Connecticut Town Birth Records, pre-1870 (Ba	rbour Collection)	Output Preview:	
Ι	Author Last Name:	Barbour	Footnote/Endnote Citation: Barbour, "Connecticut Town Birth Records, pre-1870 (Barbour Coll	ection)," database, Ance
<u>U</u> × ²	Author Given Name(s):	Type the given name(s) of the database's author.	Subsequent Citation: Barbour, "Connecticut Town Birth Records, pre-1870 (Barbour Coll	action) " database
	Author Suffix:	Ex.: Jr., IV, etc.	Bibliography:	ection), Gatabase.
	Agency/Creator:	Or, if authored by an agency, type the name here.	Barbour. "Connecticut Town Birth Records, pre-1870 (Barbour Collection))." Database. Ancestry.co
e »	Database Title:	Connecticut Town Birth Records, pre-1870 (Barbour Collection)		
á	Format:	Database		
í	Website Creator:	Type the author/creator of the website if different from the database author.		
ú	Website Title:	Ancestry.com		
	URL:	Type the main URL of the website.		
	Date:	Type the date posted, updated, or copyrighted.		

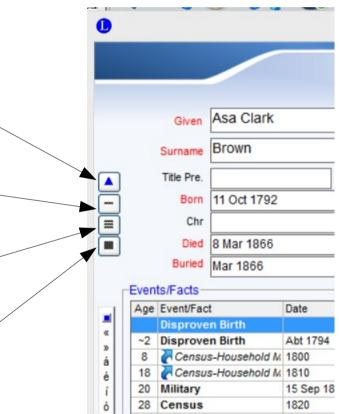
- If you have media pertaining to this source, click on the Media tab and add the media type
- Media pertaining to a detail within the source should be stored later, with that detail, not with the source

0	Mec	dia Gallery for Sour	rce:	
			Media	Gallery for So
	Add Media	<u>E</u> dit	Options	Help
 CLARK, CLARKE, CLERK, Abby June, of Lebason, m. Aftern HEATH, of Providence, R. J. Ox. 2, 1843, by Rev A. Lafham Abigail, n. Phinelus DEAN, Dec. 17, 1742 Amus, a. Daniel & Anze, b. Arg. 30, 1774 Aone, d. Duniel & Anze, b. Arg. 30, 1761 Applia, in Lymon SPATILDING, Apr. 24, 1823, by Rov. Orin Fowder Asa, a. Nathaniel & Thankfull, b. June 23, 1753 Berjamin, s. Silas & Gerucha, b. Aug. 22, 1758 Daniet, a. Januar & Thankfull, b. July 22, 1736 	. ⊂G.			

- The new source may
 - Add new individuals to your database
 - Confirm facts about an individual already in your database
 - Provide evidence of parentage about one or more individuals in your database
 - Add one or more events to one or more individuals already in your database
- Unless the source confirms only one fact or event in your database, you should put the source in the clipboard

Tools for using the clipboard are found at any data entry page,

- Update clipboard information -
- Attach clipboard information to this individual
- Cite clipboard information for all entered data for this individual
- Attach clipboard information to "unspecified" data about individual



Update the Clipboard

- Click on the Update icon on any data entry page to bring up the Source Clipboard page
- Click on step 1 to bring up the Master Source List

0	Sou	irce Clipboard		-	_ 🗆 🗡
	Step 1 <u>Click here to select th</u> Master Source being Cite		cite.	Source C	lipboard
	Step 2 Fill in the detail inform	nation below.			
	Source 2 Source 3 Source 4 Source 5				Save Cancel
	Master Source has been selected. Click act the master source you want to cite.	<u>chere to</u>	Output Previ Footnote/End	note Citation:	Telb
			Bibliography		
		1	Click here to a	go to the overrides tab	
Prompt for	r Detail	Options	Clear All	Load Citations from Disk	Save Citations to Disk

Update the Clipboard

 Double click on the source to select it, if it is already listed, or click on "Add" to add a new source

			asi		Source Lis
Find:					<u>S</u> elect
Source List Name (count = 37)	Tag	V	Excl	•	Cancel
Brown - Asa Clark Brown Family Bible					
•CLARK - Clark-Clarke Families of Early Connecticut					Add
 Connecticut, Windham County, Woodstock - 1686-1854 - Vital Records of Woodstock 				_	Edit
 Connecticut, Windham County, Woodstock - 1686-1929 - Records of Births, Marriages, 	_				-
 Letter - from Mabel Hilton to Virginia Larsen - 9 October 1957 					Optio <u>n</u> s
 Massachusetts, Worcester County - 1800 - U.S. census 					Show List
 Massachusetts, Worcester County - 1810 - U.S. census 					
Minnesota - Death Certificates					Help
 Minnesota, Benton County - 1890 - veteran's census 					
 Minnesota, Hennepin County - 1860 - U.S. census 	~			_	
•Minnesota, Hennepin County - 1880 - U.S. census				-	
* Output * Text/Comments Repository Media				_	
Show Entire Source O Show Source using Print Options Footnote/Endnote Citation:			^		
Brown Bible Records, 1792-1914, <i>The Holy Bible</i> (Hartford: Connecticut, 1850), privately h Rasmussen, [ADDRESS FOR PRIVATE USE], El Mirage, AZ, 2008.	ld by	Geo			Show Only Tagged
Subsequent Citation: Brown Bible Records, 1792-1914.					Unverified
Bibliography:					SourceWriter

Update the Clipboard

- Fill in the detail information for the first individual here, if any
- If the detail information will change with each individual, check the "prompt for detail" box
- Click on save!

	Step 1 <u>Click here to change the master source</u> Master Source being Cited: Brown - Asa Clark	
	Step 2 Fill in the detail information below.	
	Source 3 Source 4 Source 5	Save
Detail Information	Te <u>x</u> t/Comments Media Overrides	Cancel
Page:		Output Preview
Detail:	Add provenance, analysis of handwriting, penmanship	Footnote/Endnote Citation:
	· · · · · · · · · · · · · · · · · · ·	Brown Bible Records, 1792-1914, The Holy Bible
		(Hartford: Connecticut, 1850), privately held by Geoff Rasmussen, [ADDRESS FOR PRIVATE USE], El Mirage,
		AZ, 2008.
		Subsequent Citation:
		Subsequent Citation: Brown Bible Records, 1792-1914.
Optional		Brown Bible Records, 1792-1914.
Optional Surety Level:	3. Almost Certain Conclusion	Brown Bible Records, 1792-1914. <u>Bibliographv:</u> Brown Bible Records, 1792-1914. <i>The Holy Bible</i> .
		Brown Bible Records, 1792-1914. Bibliography: Brown Bible Records, 1792-1914. The Holy Bible. Hartford: Connecticut, 1850. Privately held by
Surety Level:	Analyze Source Quality	Brown Bible Records, 1792-1914. <u>Bibliographv:</u> Brown Bible Records, 1792-1914. <i>The Holy Bible</i> .
Surety Level: Recorded Date:	Analyze Source Quality Today's Date	Brown Bible Records, 1792-1914. Bibliography: Brown Bible Records, 1792-1914. The Holy Bible. Hartford: Connecticut, 1850. Privately held by Geoff Rasmussen, [ADDRESS FOR PRIVATE USE],
Surety Level:	Analyze Source Quality	Brown Bible Records, 1792-1914. Bibliography: Brown Bible Records, 1792-1914. The Holy Bible. Hartford: Connecticut, 1850. Privately held by Geoff Rasmussen, [ADDRESS FOR PRIVATE USE], El Mirage, AZ. 2008.
Recorded Date:	Analyze Source Quality Today's Date	Brown Bible Records, 1792-1914. Bibliography: Brown Bible Records, 1792-1914. The Holy Bible. Hartford: Connecticut, 1850. Privately held by Geoff Rasmussen, [ADDRESS FOR PRIVATE USE],
Surety Level: Recorded Date: File ID:	Analyze Source Quality Today's Date	Brown Bible Records, 1792-1914. Bibliography: Brown Bible Records, 1792-1914. The Holy Bible. Hartford: Connecticut, 1850. Privately held by Geoff Rasmussen, [ADDRESS FOR PRIVATE USE], El Mirage, AZ. 2008.

Adding Several Facts to an Individual

- If this is a new individual, you will probably have several facts, all of which need to be documented to the same source
- After adding the source to the Master Source List and updating the clipboard, navigate to the individual, or add a new individual
- Enter the new information about that individual


Enter Detail

- Use the Detail page for page numbers or other information specific to the data you are documenting
- If the Detail is different for each individual, check the "prompt for detail" box

Step 1 <u>Click here to change the master source to</u> Master Source being Cited: just testing	o cite.	Save your work
Step 2 Fill in the detail information below.	•	
Detail Information Text/Comments Media Overrides Page:	Save Cancel Help	
	Footnote/Endnote Citation: (MS). Subsequent Citation:	
	<u>Bibliography:</u> MS.	
Optional Surety Level: 3. Almost Certain Conclusion		
Surety Level: 3. Almost Certain Conclusion		
Recorded Date: Today's Date		
File ID:		
Add this Detail to the Source Citation on Reports Include this Citation on Reports Clear Clear	Click here to go to the overrides tab	
Prompt for Detail	Clear All Load Citations from Disk Save Citations to Disk	

Tools for using the clipboard are found at any data entry page,

- Update clipboard information -
- Attach clipboard information to this individual
- Cite clipboard information for all entered data for this individual
- Attach clipboard information to "unspecified" data about individual



- If you are documenting only some of the data about the individual, place the cursor on each field and click on "-"
- If you are documenting all non-blank fields for the individual, click on "="
- Events that have been documented will have highlighted source icons
- Facts (name, birth, christening, death, nickname) that have been documented can be seen by clicking the source icon at the top of the Individual's Information page



- The Assigned Sources page shows you the citation for each bit of information about the individual
- The top line is "unspecified", meaning you have a general source for this individual, but no specific data
- Click on the data you want to provide a citation for. You can have more than one citation for any field

 Click on "-" or "Cite a Master Source" or "Add a Master Source"

Events	Source List Name	Detail	V 🔺	Close
Unspecified	oodice Elst Name	Dotan		2
Name				Edit <u>D</u> etail
Birth	•Minnesota - Death Certificates	death certificate,		Edit Source
Christening				Remove
Death	 Minnesota - Death Certificates 	death certificate,		Zoom Help
Burial	 Minnesota - Death Certificates 	death certificate,		
Notes				Print a Source Label
Research				Otto a Manha Osuma
Medical				Cite a Master Source.
Death Cause				
Never Married	•Pennsylvania Venando County - 1840 -			Add a New Source
	enango, Pennsylvania, United States ents * <u>R</u> epository <u>M</u> edia		✓ Show	r <u>a</u> ll Events
Show Entire Source		e using Print Options		
of Health, Minneapolis; Co born: July 9, 1822; age 95	on: of Vital Statistics, death certificate 22231, registratic ounty: Hennepin; City: Minneapolis; address: 31201 years, 6 months, 5 days; minister; born in Pennsylva ussetts; informant: M. F. Brown, 3120 Fremont Ave	Fremont Ave So, 8 ward; sex: nia; father: A. C. Brown, born	male; color: n in Massacl	white; widowed; husetts; mother:

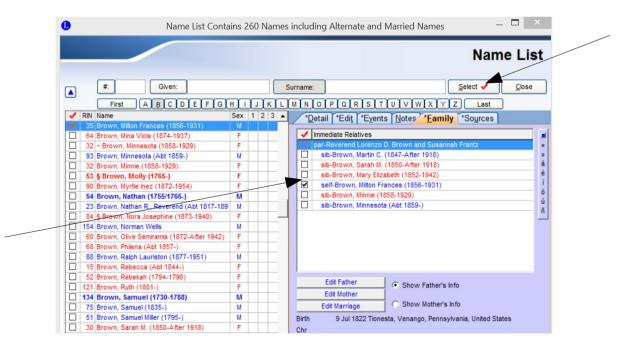
- If an event has more than one participant, such as a census, will, pension, etc., the event should be shared, not repeated.
- Fill in the event data, including citations and media
- Click on "Share Event"

Add Event to Milto	n Frances Brown
Event/Fact: Census	Save
Description: federal	Cancel
Date: 1860	Shar <u>e</u> Event
Place: Minneapolis, Hennepin, Minnesota, United States 🗾 😭	Spell Check
Notes Sentence Override	Wordwrap
	Add Another
B	<u>Z</u> oom
	Clear
x ²	Repeat
	Help
Add the event notes to the sentence Strip HTML	
Refresh Sentence Edit Event Sentence Definition	

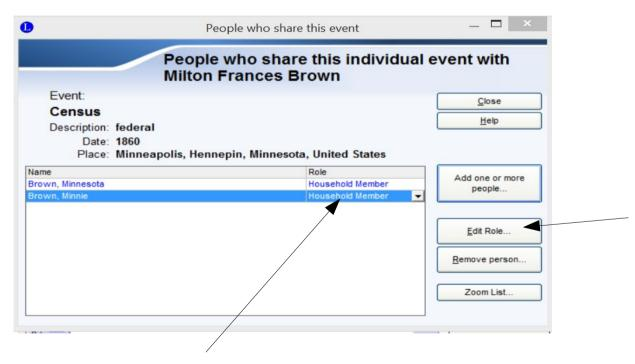
- Click on "Add one or more people"
- Click on "Select from the Name List"

	People who sh			Charling Family Search (
	eople who sha lilton Frances	are this individ Brown	ual event with		/
Event Census Description: federal Date: 1860 Place: Minnespol	is, Hennepin, Minner	oota, United States	Çine Çire	r nation	/
kame		Role		Select from the Name List Just enter the name of a person	
			Ent Refe.		
			Zoow Lat.		

- Navigate to the individuals you want to share the citation and check the boxes next to their names
- Click on the Select button on top of the page



 Appropriately change the role of each individual in the event (household member, witness, beneficiary, etc.). Add roles as you see fit.

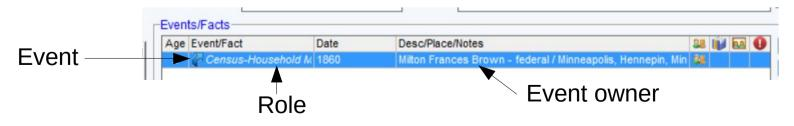


Events that have been shared have a shared

icon

Age	Event/Fact	Date	Desc/Place/Notes	38		0
4	Census	1860	federal / Minneapolis, Hennepin, Minnesota, United States	52		
61	Residence	14 Jan 1918	Minneapolis, Hennepin, Minnesota, United States / 3120 Frer		1	

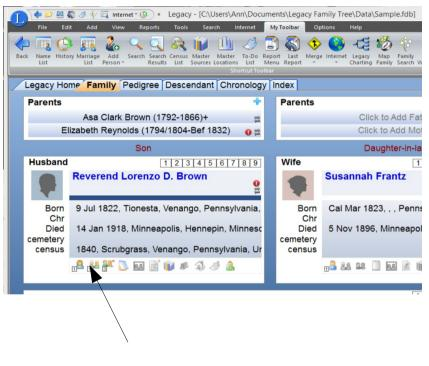
- To remove the event, delete it only once where you entered it in the first place
- Those sharing in the event will have a shared event in their event list



Document Parentage

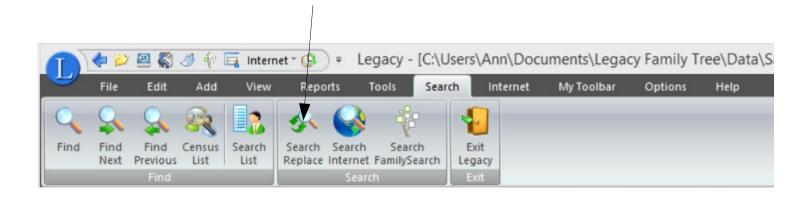
- Click on the Parents icon
- Click on "-" or the source icon

				Pare	nts Lis
arents	d Filmsholds F				<u>S</u> elect
Asa Clark Brown ar	IC Elizabeth H	eynolas			Close
					Edit Marriage
					Edit <u>F</u> ather
					Edit <u>M</u> other
				[<u>Z</u> oom
Add New Pare	ents	Link to Existing Parents	Unlink from Child		Help
	Child Status:				
Relationsh	ip to Father:		Priva	te	Invisible
Pelationsh	ip to Mother:			te (Invisible

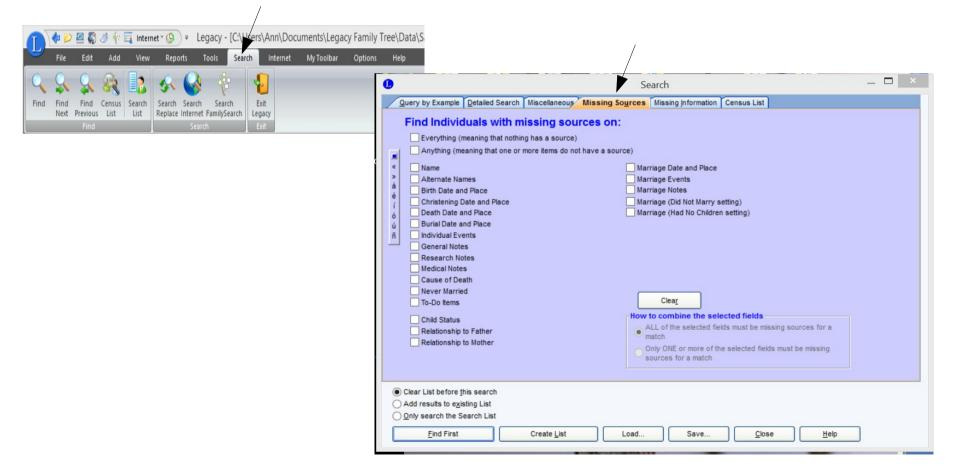


- From the Master Source List page you can
 - List all individuals who use a specific citation
 - Delete all use of a specific citation
- From the Advanced Sourcing page you can
 - Assign a citation to all those with a specific tag
 - Assign a citation to all those on the current search list
- With the Source Citation report you can
 - Create a report of citations and all those who use them
 - Create a summary of how many individuals use each citation

 Search and Replace allows you to replace any given citation with another, across full database or for tagged individuals



• You can find out where you are missing documentation with Missing Sources Search



• Click on "Combine Highlighted Source..." to remove duplication